








WE NOTICE THE **SMALLEST** DETAILS. So you won't have to.

SOBHA REALTY





living with a repertoire of real estate projects across Dubai.

With razor-sharp focus on quality and innovation, it has created a plethora of iconic spaces such as extravagant palaces, ornate mosques, cutting edge campuses and ultra-luxurious communities with grand villas and apartments. Pioneering the 'Backward Integration' model in real estate, Sobha Realty employs in-house mastery to create a unique offering of fine living that extends beyond the customer's expectations

SPEARHEADING THE SOBHA WAY!

Sobha Realty redefines the concept of luxury residential

DESIGN

Masterfully conceptualized.

MATERIAL SOURCING

Employing cutting-edge technology for world-class manufacturing.

QUALITY CONTROL

Establishing a new global standard.

Backward Integration. Forward Thinking.

ENGINEERING & CONTRACTING

Scrupulously refined to perfection.

CRAFTSMANSHIP

Exquisite attention to detail from inception to completion.

At Sobha, we don't exceed international building standards, we define them

SOBHA REALTY



THRIVING

In Dubai's dynamic landscape, Motor City blends cobblestone streets with sleek, modern homes, radiating an irresistible charm with seamless access to Al Qudra Road and Hessa Street. This enclave, close to Dubai Sports City and Al Barsha, bursts with energy, featuring residential towers, commercial spaces, and top-tier healthcare, education, and entertainment facilities and such as Dubai Autodrome and First Avenue Mall ensuring all essentials are within reach.

METROPOLIS

EVERY CORNER

WHERE

In a world that never seems to slow down, embracing a healthier lifestyle unlocks the secret to a fuller, richer life. Each morning, energy fuels not just your body but your spirit as well. Movement becomes essential, shaking off stress and keeping you connected with the world around you. It's not just about staying fit; it's about thriving, feeling alive, and making the most of every moment. In a life that's always in motion, being active is how you keep pace—and live fully.

WHHLEE

EVERY DAY ISA

NEWOPPORTUNITY

TOEMBRACE

THE UNKNOWN

Turn curiosity into discovery, ordinary into extraordinary, mundane into magical. With twists & turns, curves & challenges, life is an adventure.

What if that lies right at your doorstep?









ENTURE

DOORSTEP



A community that fuels your passions and invigorates you with the high-octane vibrancy of life.

> Let the thrill of new experiences drive you towards a vivacious existence.

LIVE BOLDLY. LIVE FULLY.

Let your spirit race towards endless possibilities.

INTRODUCING

UNLEASH

YOUR

INNER

ATHLETE

Enjoy a breath of fresh air while breaking a sweat at our dynamic outdoor sports courts and jogging tracks.

The community hosts a range of adrenaline-pumping activities such as outdoor rock-climbing walls, parkour park, CrossFit and calisthenics zone in the indoor gym, ensuring that residents can experience the thrill of adventure. At Sobha Solis, your like-minded neighbours quickly turn into friends, becoming an integral part of your daily life.

Enjoy a variety of vibrant shared spaces, including cozy seating courts, an outdoor cinema, a kids' pool and play area, co-working stations, and a dog park for your furry friends.



COMMUNI

Each day offers something new and exciting.

Delight in mouth-watering meals at the BBQ zone or host a lavish gathering at the picnic area. This community ensures you never miss a beat, providing all that you need to live life to the fullest.

At Sobha Solis book lovers can lose themselves in the wellcurated library, while nature enthusiasts can take leisurely strolls through our landscaped zen gardens and jogging paths


Nurture your inner peace and embrace a flow of positive energy at our dedicated Yoga and Meditation Zone in the indoor gym. This serene sanctuary invites you to restore balance and rejuvenate your spirit through mindful practice.

Whether you seek a moment of tranquillity or a deeper connection with yourself, our space offers a harmonious environment for yoga and meditation, helping you harmonize your aura and invigorate your soul.



BIRD'S EYE VIEW OF

THE



THRILING

For the adventurous souls, our indoor racetrack viewing deck and lounge offers an intriguing and immersive experience beckoning the curious.

Here, every evening is an opportunity to unwind, recharge, and submerge yourself in moments of pure bliss.

LIFE BELOW

CURATED

Picture yourself under the stars, taking a refreshing dip in the leisure pool or powering through an invigorating swim in the lap pool.

For those seeking interactive thrills, our indoor gaming lounge as part of the kids play area transport you to new worlds.

FOREVERY

PASSION

Unwind with a variety of tailored entertainment options.



Discover our iconic clubhouse, where residents and visitors connect and recharge in a vibrant atmosphere. After a day of excitement, unwind in style with exquisite culinary experiences, from fine restaurants to a bustling plaza.

Whether you seek an elegant dining experience or a quick, flavourful bite, the diverse offerings ensure every palate is catered to.

AND CALL

AT

RETAIL. THERAPY

YOURBECK




FROM WORKOUT

DOWN

Whether you're pushing your limits after a vigorous workout with the state-of-the-art fitness equipments or unwinding with the steam and sauna facilities at the gym, Sobha Solis offers the perfect balance of activity and relaxation.

With an array of amenities designed to cater to your wellness and social needs, you'll find everything you need to stay active, maintain a healthy lifestyle, and enjoy every moment to the fullest.





Wake up to uninterrupted panoramic views of the iconic Dubai skyline, the lush expanse of Dubai Miracle Garden and the ever-thrilling Dubai Autodrome.

Marvel at the breathtaking cityscape that unfolds before you, with every sunrise illuminating the grandeur of these renowned landmarks.

Enjoy the visual feast of vibrant gardens and the exhilarating backdrop of the racetrack, all from the comfort of your serene home.

STUNNING HORIZONS EVERY CURVE



PEEKINTO YOUR MODERN WORLD

This urban sanctuary features a collection of 1, 1.5, 2 and 3-bedroom residences spread across 4 distinct towers all set upon a shared podium exclusive to residents.

Each apartment is designed to offer spacious layouts complemented by large windows and balconies that invite ample natural light and stunning views.

TRANKE THE GUNNERS

Elevate your fitness routine with cuttingedge equipment akin to that used by Arsenal's elite athletes.

Arsenal Fitness Zone, designed in collaboration with Arsenal, offers a vibrant and dynamic environment where you can push your limits and achieve your fitness goals in style.

Immerse yourself in a space that reflects the high energy and professional standards of Arsenal's training facilities, ensuring every workout is both inspiring and effective.




YOUR HONE APEACEFUL SANCTUARY


A constant steady hum fills the bustling community of Motor City - a sound reminiscent of lively conversations in a restaurant or the background murmur of an office. This noise can be unwanted to most, subtly disturbing the peace you seek in your home.

We understand that your home should be a sanctuary of calm. We know that a sound as gentle as a bird's song or the quiet hush of a library—would bring the tranquillity you deserve. Committed to restoring that sense of peace, Sobha Realty has partnered with an external specialist to transform your living environment. Together, we're working to soften the soundscape, turning what was once a vibrant buzz into a serene backdrop, so you can finally enjoy the quiet comfort that defines a true home.



















PLANS



MASTER PLAN





SITE PLAN

FLOOR & UNIT PLANS

TOWER A

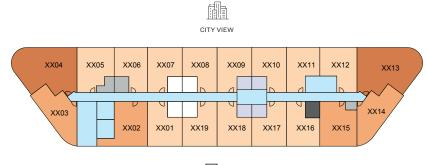


TOWER A - SOBHA SOLIS

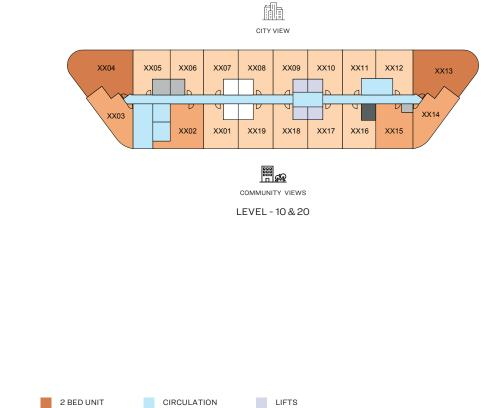
1 BED UNIT

1.5 BED UNIT





COMMUNITY VIEWS



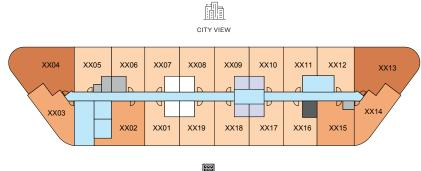
Disclaimer: 1. All dimensions are in metric, measured to wall finishes. 2. All materials, dimensions & drawings are approximate. 3. Information is subject to change without notice, at developer's absolute discretion. 4. Actual area may vary from the stated area. 5. Drawing are not to scale. 6. All images used are for illustrative purpose only and do not represent the actual size, features, specifications, fittings and furnishings. 7. The developer reserves the right to make revisions/ alterations, at its absolute discretion, without any liability whatsoever.

GARBAGE ROOM

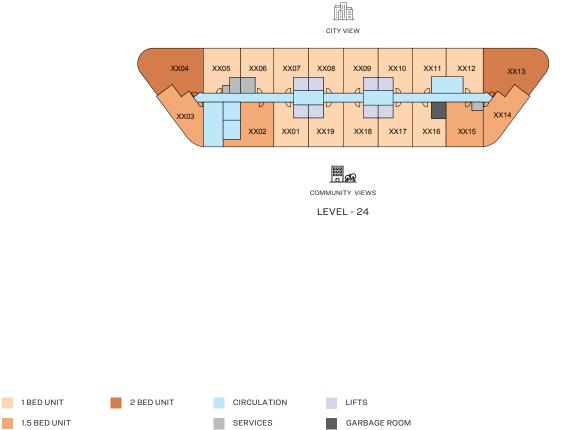
SERVICES

TOWER A - SOBHA SOLIS



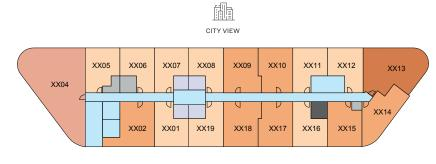






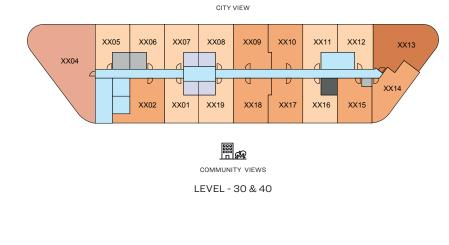
TOWER A - SOBHA SOLIS





LEVEL - 27-29, 31-35, 37-39, 41-45

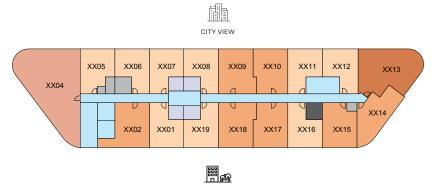
ih





TOWER A - SOBHA SOLIS





COMMUNITY VIEWS



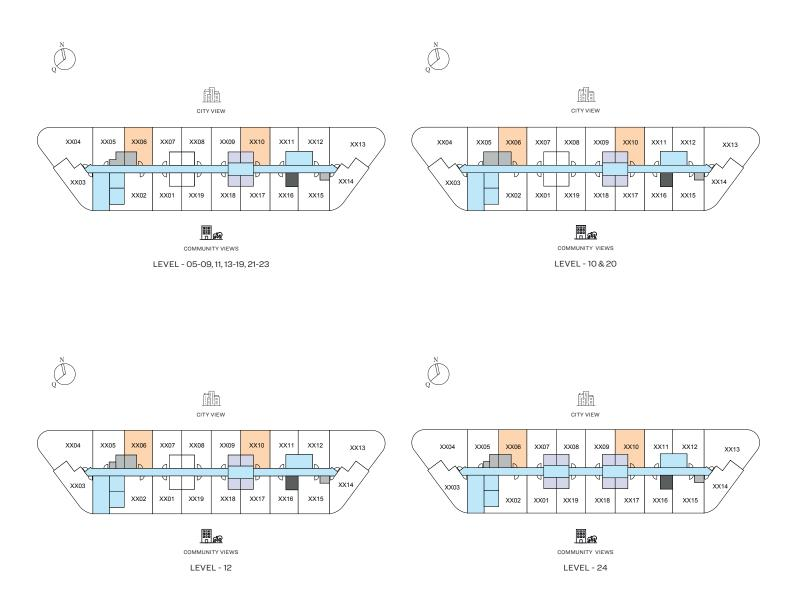
1 BEDROOM APARTMENT

TYPE A (with balcony)

TOTAL SALEABLE AREA

UNIT

SUITE RANGE = 488.36 SQ.FT. - 492.02 SQ.FT. BALCONY = 54.36 SQ.FT. TOTAL RANGE = 542.72 SQ.FT. - 546.38 SQ.FT.



List of unit numbers with this unit plan:

VIEWS

Community View

A506, A510, A606, A610, A706, A710, A806, A810, A906, A910

City View

A1006, A1010, A1106, A1110, A1206, A1210, A1306, A1310, A1406, A1410, A1506, A1510, A1606, A1610, A1706, A1710, A1806, A1810, A1906, A1910, A2006, A2010, A2106, A2100, A2106, A2100, A2006, A2006, A2006, A2100, A2206, A2206, A2306, A2306, A2306, A2306, A2306, A3906, A3906, A3906, A4006, A4106, A4206, A4306

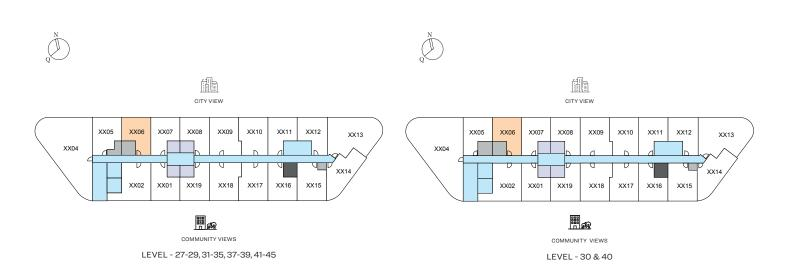
1 BEDROOM APARTMENT

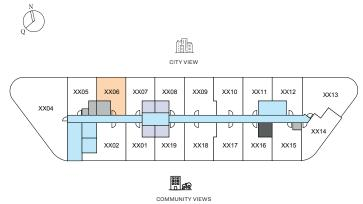
TYPE A (with balcony)

TOTAL SALEABLE AREA

UNIT

SUITE RANGE = 488.36 SQ.FT. - 492.02 SQ.FT. BALCONY = 54.36 SQ.FT. TOTAL RANGE = 542.72 SQ.FT. - 546.38 SQ.FT.





LEVEL - 36

List of unit numbers with this unit plan:

VIEWS

Community View

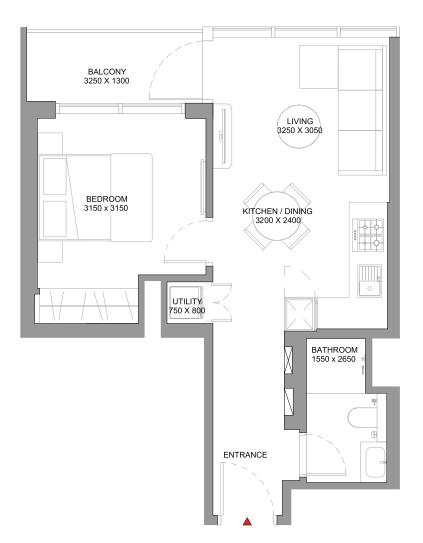
A506, A510, A606, A610, A706, A710, A806, A810, A906, A910

City View

A1006, A1010, A1106, A1110, A1206, A1210, A1306, A1310, A1406, A1410, A1506, A1510, A1606, A1610, A1706, A1710, A1806, A1810, A1906, A1910, A2006, A2010, A2106, A2110, A2206, A2210, A2306, A2310, A2406, A2410, A2706, A2806, A2906, A3006, A3106, A3206, A3306, A3406, A3506, A3606, A3706, A3806, A3906, A4006, A4106, A4206, A4306

1 BEDROOM APARTMENT TYPE A (with balcony)

TOTAL SALEABLE AREA SUITE RANGE = 488.36 SQ.FT. - 492.02 SQ.FT. BALCONY = 54.36 SQ.FT. TOTAL RANGE = 542.72 SQ.FT. - 546.38 SQ.FT.



List of unit numbers with this unit plan:

VIEWS

Community View

A506, A510, A606, A610, A706, A710, A806, A810, A906, A910

City View

A1006, A1010, A1106, A1110, A1206, A1210, A1306, A1310, A1406, A1410, A1506, A1510, A1606, A1610, A1706, A1710, A1806, A1810, A1906, A1910, A2006, A2010, A2106, A2110, A2206, A2210, A2306, A2310, A2406, A2410, A2706, A2806, A2906, A3006, A3106, A3206, A3306, A3406, A3506, A3606, A3706, A3806, A3906, A4006, A4106, A4206, A4306

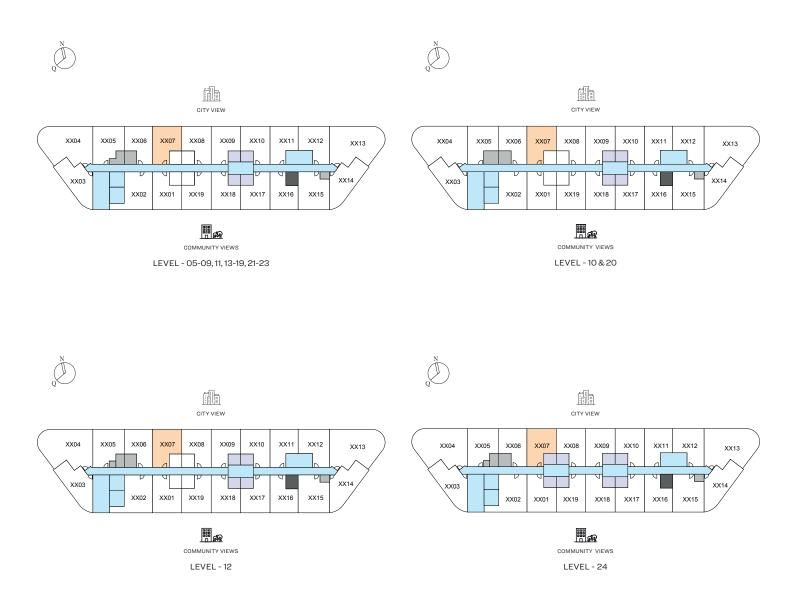


1 BEDROOM APARTMENT TYPE A - VARIANT 1 (with balcony)

TOTAL SALEABLE AREA

SUITE = 492.02 SQ.FT. BALCONY = 54.36 SQ.FT. TOTAL = 546.38 SQ.FT.





List of unit numbers with this unit plan:

VIEWS

Community View A507, A607, A707, A807, A907

City View

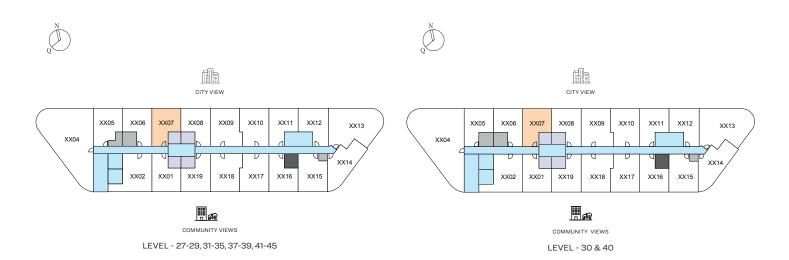
A1007, A1107, A1207, A1307, A1407, A1507, A1607, A1707, A1807, A1907, A2007, A2107, A2207, A2307, A2407, A2707, A2807, A2907, A3007, A3107, A3207, A3307, A3407, A3507, A3607, A3707, A3807, A3907, A4007, A4107, A4207, A4307

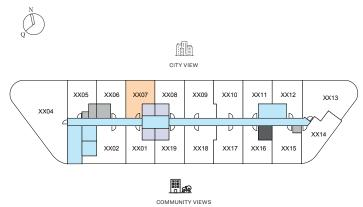
1 BEDROOM APARTMENT TYPE A - VARIANT 1 (with balcony)

TOTAL SALEABLE AREA

SUITE = 492.02 SQ.FT. BALCONY = 54.36 SQ.FT. TOTAL = 546.38 SQ.FT.







LEVEL - 36

List of unit numbers with this unit plan:

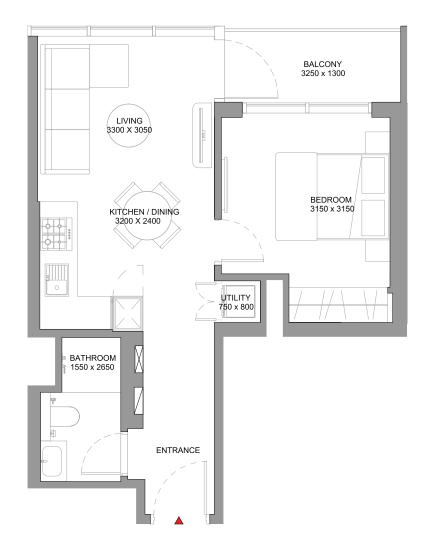
VIEWS

Community View A507, A607, A707, A807, A907

City View

A1007, A1107, A1207, A1307, A1407, A1507, A1607, A1707, A1807, A1907, A2007, A2107, A2207, A2307, A2407, A2707, A2807, A2907, A3007, A3107, A3207, A3307, A3407, A3507, A3607, A3707, A3807, A3907, A4007, A4107, A4207, A4307

1 BEDROOM APARTMENT TYPE A - VARIANT 1 (with balcony) TOTAL SALEABLE AREA SUITE = 492.02 SQ.FT. BALCONY = 54.36 SQ.FT. TOTAL = 546.38 SQ.FT.



List of unit numbers with this unit plan:

VIEWS

Community View

A507, A607, A707, A807, A907

City View

A1007, A1107, A1207, A1307, A1407, A1507, A1607, A1707, A1807, A1907, A2007, A2107, A2207, A2307, A2407, A2707, A2807, A2907, A3007, A3107, A3207, A3307, A3407, A3507, A3607, A3707, A3807, A3907, A4007, A4107, A4207, A4307

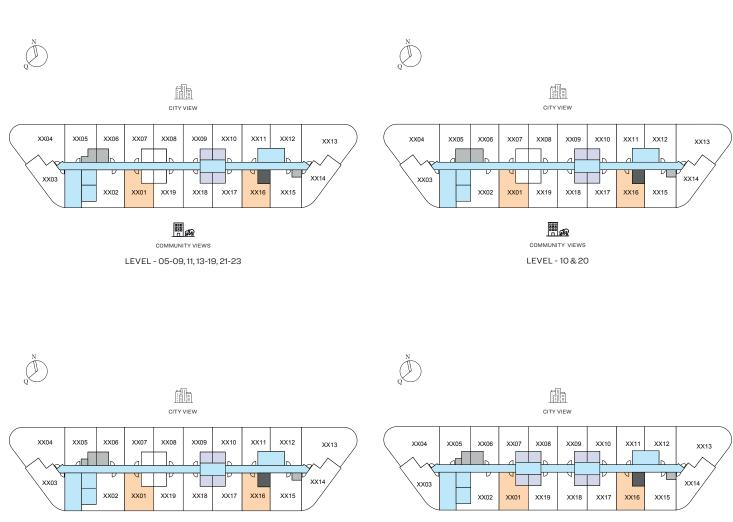


1 BEDROOM APARTMENT TYPE A - VARIANT 2 (with balcony)

TOTAL SALEABLE AREA

UNIT

SUITE RANGE = 492.02 SQ.FT. - 495.14 SQ.FT. BALCONY = 54.36 SQ.FT. TOTAL RANGE = 546.38 SQ.FT. - 549.50 SQ.FT.



COMMUNITY VIEWS

COMMUNITY VIEWS

List of unit numbers with this unit plan:

VIEWS

Community View

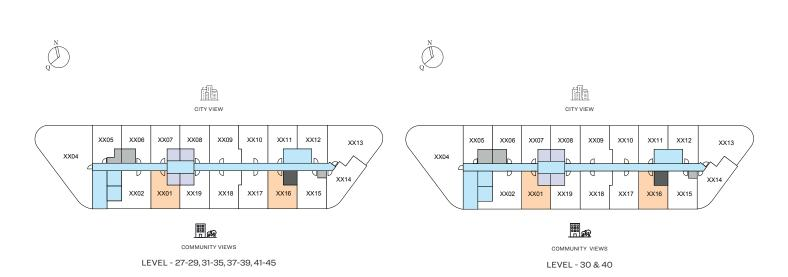
A501, A516, A601, A616, A701, A716, A801, A816, A901, A916, A1001, A1016, A1101, A1116, A1201, A1216, A1301, A1316, A1401, A1416, A1501, A1516, A1601, A1616, A1701, A1716, A1801, A1816, A1901, A1916, A2001, A2016, A2101, A2116, A2201, A2216, A2301, A2316, A2401, A2416, A2701, A2716, A2801, A2816, A2901, A2916, A3001, A3016, A3101, A3116, A3201, A3216, A3301, A3316, A3401, A3416, A3501, A3516, A3601, A3616, A3701, A3716, A3801, A3816, A3901, A3916, A4001, A4016, A4101, A4116, A4201, A4216, A4301, A4316

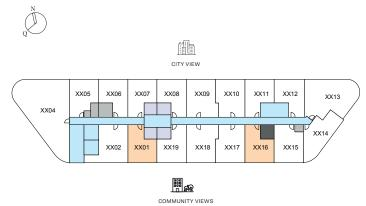
1 BEDROOM APARTMENT TYPE A - VARIANT 2 (with balcony)

TOTAL SALEABLE AREA

UNIT

SUITE RANGE = 492.02 SQ.FT. - 495.14 SQ.FT. BALCONY = 54.36 SQ.FT. TOTAL RANGE = 546.38 SQ.FT. - 549.50 SQ.FT.





LEVEL - 36

List of unit numbers with this unit plan:

VIEWS

Community View

A501, A516, A601, A616, A701, A716, A801, A816, A901, A916, A1001, A1016, A1101, A1116, A1201, A1216, A1301, A1316, A1401, A1416, A1501, A1516, A1601, A1616, A1701, A1716, A1801, A1816, A1901, A1916, A2001, A2016, A2101, A2116, A2201, A2216, A2301, A2316, A2401, A2416, A2701, A2716, A2801, A2816, A2901, A2916, A3001, A3016, A3101, A3116, A3201, A3216, A3301, A3316, A3401, A3416, A3501, A3516, A3601, A3616, A3701, A3716, A3801, A3816, A3901, A3916, A4001, A4016, A4101, A4116, A4201, A4216, A4301, A4316

TOTAL SALEABLE AREA SUITE RANGE = 492.02 SQ.FT. - 495.14 SQ.FT. BALCONY = 54.36 SQ.FT. TOTAL RANGE = 546.38 SQ.FT. - 549.50 SQ.FT.



List of unit numbers with this unit plan:

VIEWS

Community View

A501, A516, A601, A616, A701, A716, A801, A816, A901, A916, A1001, A1016, A1101, A1116, A1201, A1216, A1301, A1316, A1401, A1416, A1501, A1516, A1601, A1616, A1701, A1716, A1801, A1816, A1901, A1916, A2001, A2016, A2101, A2116, A2201, A2216, A2301, A2316, A2401, A2416, A2701, A2716, A2801, A2816, A2901, A2916, A3001, A3016, A3101, A3116, A3201, A3216, A3301, A3316, A3401, A3416, A3501, A3516, A3601, A3616, A3701, A3716, A3801, A3816, A3901, A3916, A4001, A4016, A4101, A4116, A4201, A4216, A4301, A4316

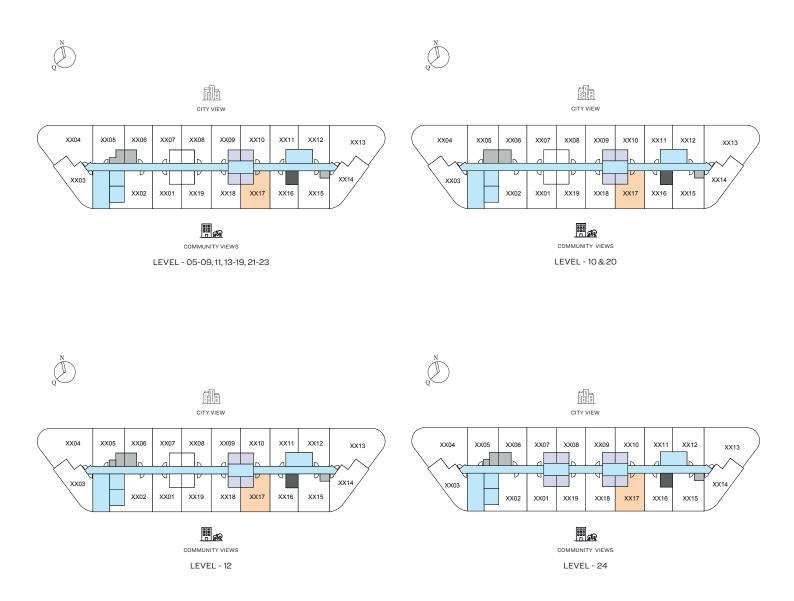


1 BEDROOM APARTMENT TYPE A - VARIANT 3 (with balcony)

TOTAL SALEABLE AREA

SUITE = 491.91 SQ.FT. BALCONY = 54.36 SQ.FT. TOTAL = 546.27 SQ.FT.





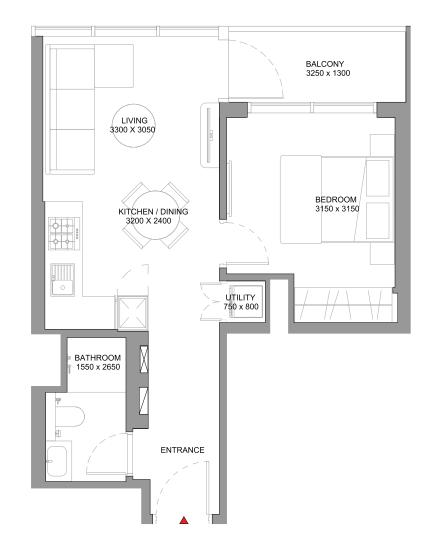
List of unit numbers with this unit plan:

VIEWS

Community View

A517, A617, A717, A817, A917, A1017, A1117, A1217, A1317, A1417, A1517, A1617, A1717, A1817, A1917, A2017, A2117, A2217, A2317, A2417

1 BEDROOM APARTMENT TYPE A - VARIANT 3 (with balcony) TOTAL SALEABLE AREA SUITE = 491.91 SQ.FT. BALCONY = 54.36 SQ.FT. TOTAL = 546.27 SQ.FT.





List of unit numbers with this unit plan:

VIEWS

Community View

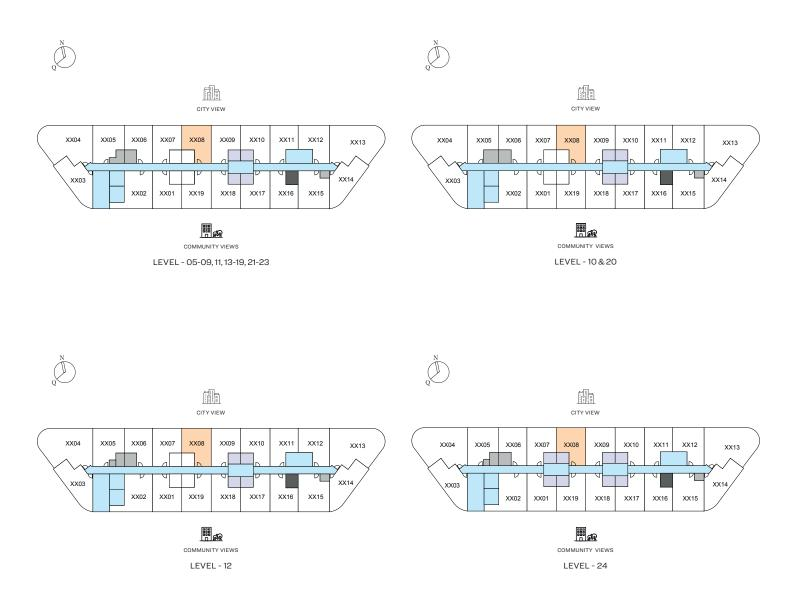
A517, A617, A717, A817, A917, A1017, A1017, A1117, A1217, A1317, A1417, A1517, A1617, A1717, A1817, A1917, A2017, A2117, A2217, A2317, A2417

1 BEDROOM APARTMENT TYPE A - VARIANT 4 (with balcony)

TOTAL SALEABLE AREA

SUITE = 491.48 SQ.FT. BALCONY = 54.36 SQ.FT. TOTAL = 545.84 SQ.FT.





List of unit numbers with this unit plan:

VIEWS

Community View A508, A608, A708, A808, A908

City View

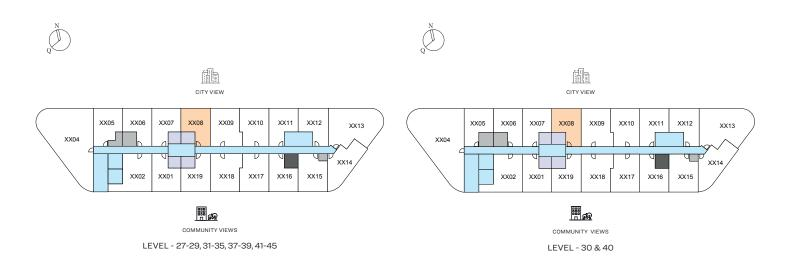
A1008, A1108, A1208, A1308, A1408, A1508, A1608, A1708, A1808, A1908, A2008, A2108, A2208, A2308, A2408, A2708, A2808, A2908, A3008, A3108, A3208, A3308, A3408, A3508, A3608, A3708, A3808, A3908, A4008, A4108, A4208, A4308

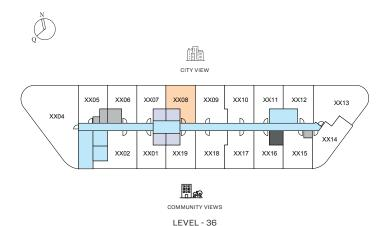
1 BEDROOM APARTMENT TYPE A - VARIANT 4 (with balcony)

TOTAL SALEABLE AREA

SUITE = 491.48 SQ.FT. BALCONY = 54.36 SQ.FT. TOTAL = 545.84 SQ.FT.







List of unit numbers with this unit plan:

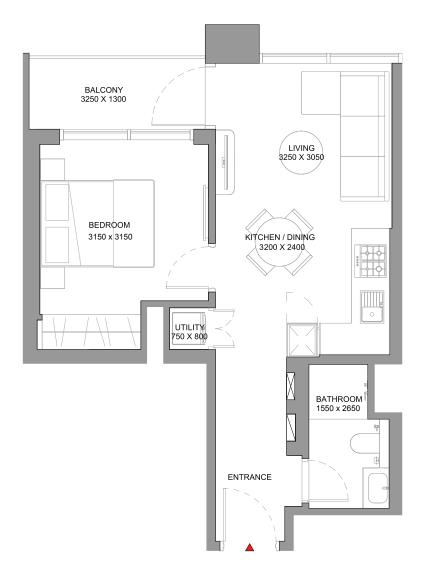
VIEWS

Community View A508, A608, A708, A808, A908

City View

A1008, A1108, A1208, A1308, A1408, A1508, A1608, A1708, A1808, A1908, A2008, A2108, A2208, A2308, A2408, A2708, A2808, A2908, A3008, A3108, A3208, A3308, A3408, A3508, A3608, A3708, A3808, A3908, A4008, A4108, A4208, A4308

1 BEDROOM APARTMENT TYPE A - VARIANT 4 (with balcony) TOTAL SALEABLE AREA SUITE = 491.48 SQ.FT. BALCONY = 54.36 SQ.FT. TOTAL = 545.84 SQ.FT.



List of unit numbers with this unit plan:

VIEWS

Community View A508, A608, A708, A808, A908

City View

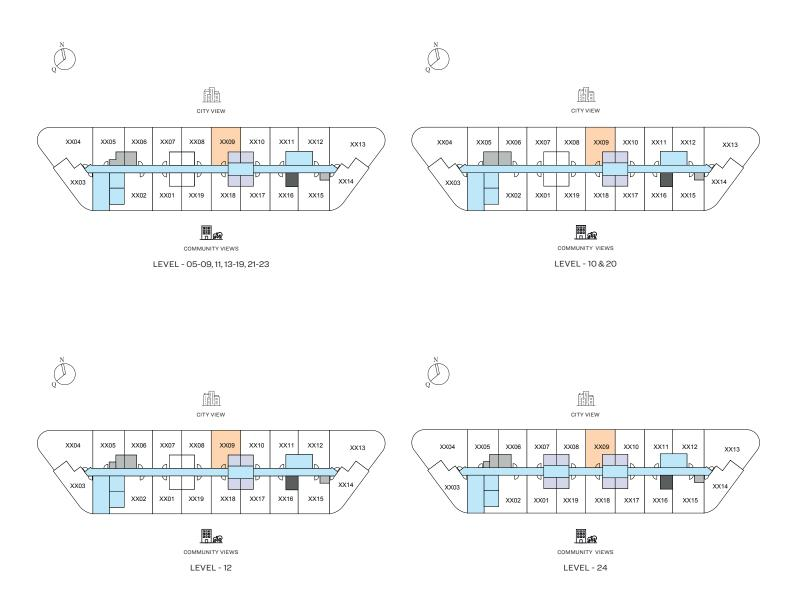
A1008, A1108, A1208, A1308, A1408, A1508, A1608, A1708, A1808, A1908, A2008, A2108, A2208, A2308, A2408, A2708, A2808, A2908, A3008, A3108, A3208, A3308, A3408, A3508, A3608, A3708, A3808, A3908, A4008, A4108, A4208, A4308



1 BEDROOM APARTMENT TYPE A - VARIANT 5 (with balcony)

TOTAL SALEABLE AREA

SUITE = 491.48 SQ.FT. BALCONY = 54.36 SQ.FT. TOTAL = 545.84 SQ.FT.



List of unit numbers with this unit plan:

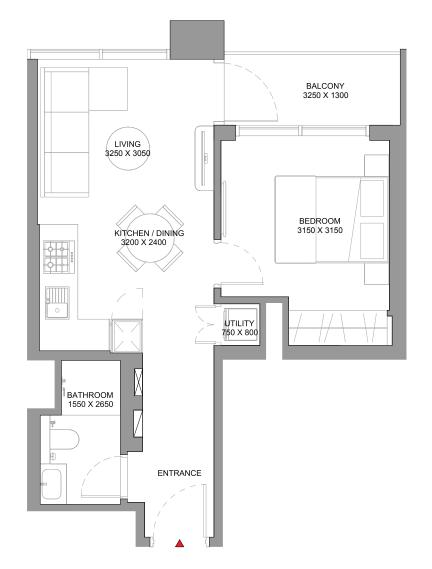
VIEWS

Community View A509, A609, A709, A809, A909

City View

A1009, A1109, A1209, A1309, A1409, A1509, A1609, A1709, A1809, A1909, A2009, A2109, A2209, A2309, A2409

1 BEDROOM APARTMENT TYPE A - VARIANT 5 (with balcony) TOTAL SALEABLE AREA SUITE = 491.48 SQ.FT. BALCONY = 54.36 SQ.FT. TOTAL = 545.84 SQ.FT.



List of unit numbers with this unit plan:

VIEWS

Community View A509, A609, A709, A809, A909

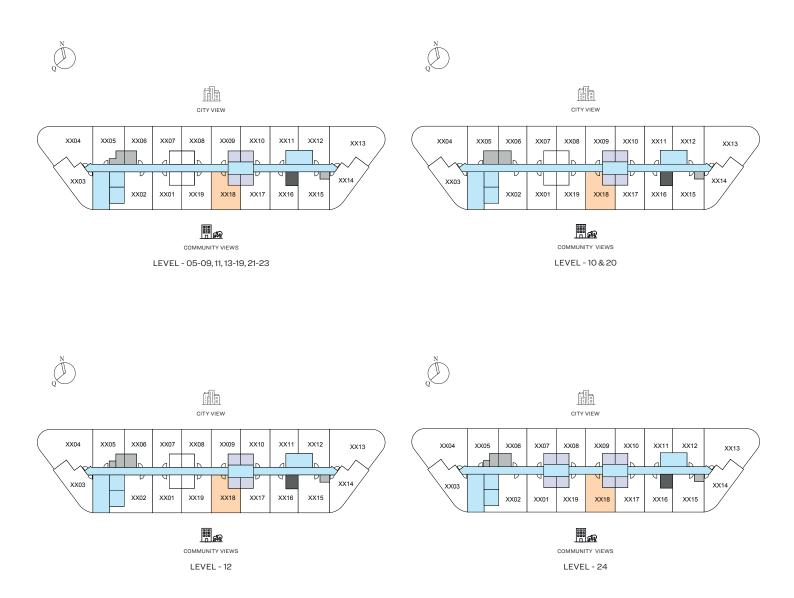
City View

A1009, A1109, A1209, A1309, A1409, A1509, A1609, A1709, A1809, A1909, A2009, A2109, A2209, A2309, A2409

1 BEDROOM APARTMENT TYPE A - VARIANT 6 (with balcony)

TOTAL SALEABLE AREA

SUITE = 491.48 SQ.FT. BALCONY = 54.36 SQ.FT. TOTAL = 545.84 SQ.FT.



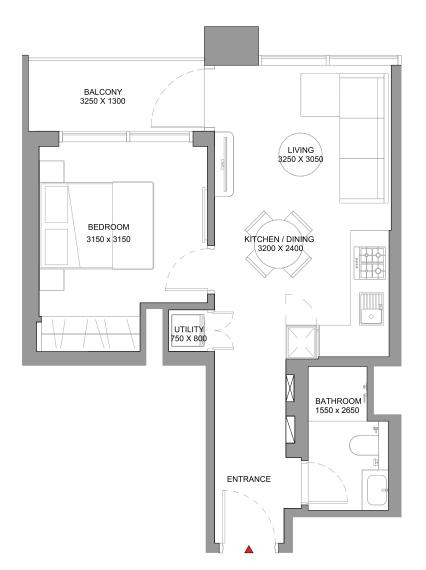
List of unit numbers with this unit plan:

VIEWS

Community View

A518, A618, A718, A818, A918, A1018, A1118, A1218, A1318, A1418, A1518, A1618, A1718, A1818, A1918, A2018, A2118, A2218, A2318, A2418

1 BEDROOM APARTMENT TYPE A - VARIANT 6 (with balcony) TOTAL SALEABLE AREA SUITE = 491.48 SQ.FT. BALCONY = 54.36 SQ.FT. TOTAL = 545.84 SQ.FT.



List of unit numbers with this unit plan:

VIEWS

Community View

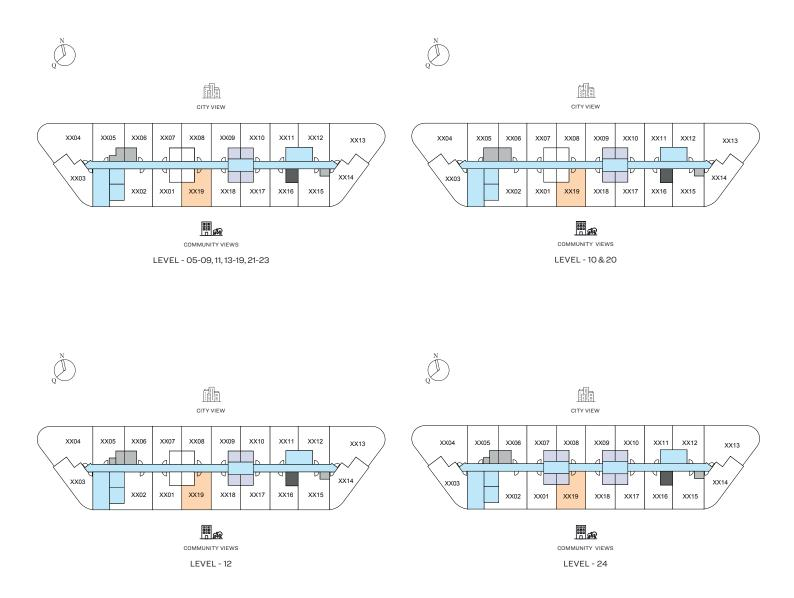
A518, A618, A718, A818, A918, A1018, A1118, A1218, A1318, A1418, A1518, A1618, A1718, A1818, A1918, A2018, A2118, A2218, A2318, A2418

1 BEDROOM APARTMENT TYPE A - VARIANT 7 (with balcony)

TOTAL SALEABLE AREA SUITE = 491.48 SQ.FT.

SUITE = 491.48 SQ.FT. BALCONY = 54.36 SQ.FT. TOTAL = 545.84 SQ.FT.





List of unit numbers with this unit plan:

VIEWS

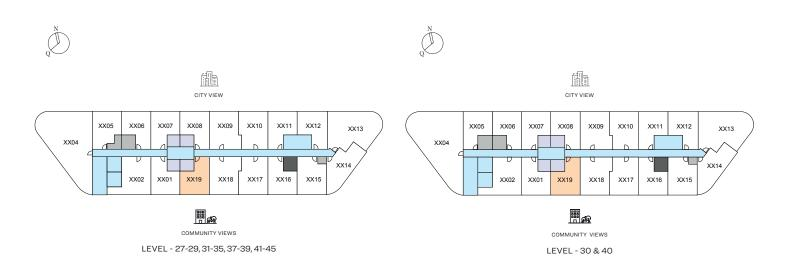
Community View

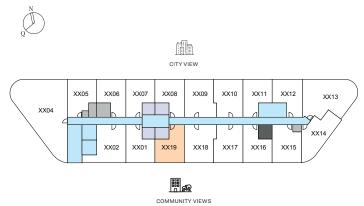
A519, A619, A719, A819, A919, A1019, A1119, A1219, A1319, A1419, A1519, A1619, A1719, A1819, A1919, A2019, A2119, A2219, A2319, A2419, A2719, A2819, A2919, A3019, A3119, A3219, A3319, A3419, A3519, A3619, A3719, A3819, A3919, A4019, A4119, A4219, A4319

1 BEDROOM APARTMENT TYPE A - VARIANT 7 (with balcony)

TOTAL SALEABLE AREA SUITE = 491.48 SQ.FT.

SUTE = 491.48 SQ.FT. BALCONY = 54.36 SQ.FT. TOTAL = 545.84 SQ.FT.





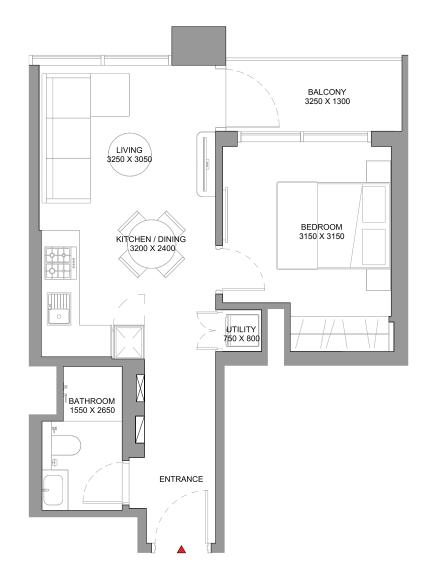
LEVEL - 36

List of unit numbers with this unit plan:

VIEWS

Community View

A519, A619, A719, A819, A919, A1019, A1119, A1219, A1319, A1419, A1519, A1619, A1719, A1819, A1919, A2019, A2119, A2219, A2319, A2419, A2719, A2819, A2919, A3019, A3019, A3119, A3219, A3319, A3419, A3519, A3619, A3719, A3819, A3919, A4019, A4119, A4219, A4319



List of unit numbers with this unit plan:

VIEWS

Community View

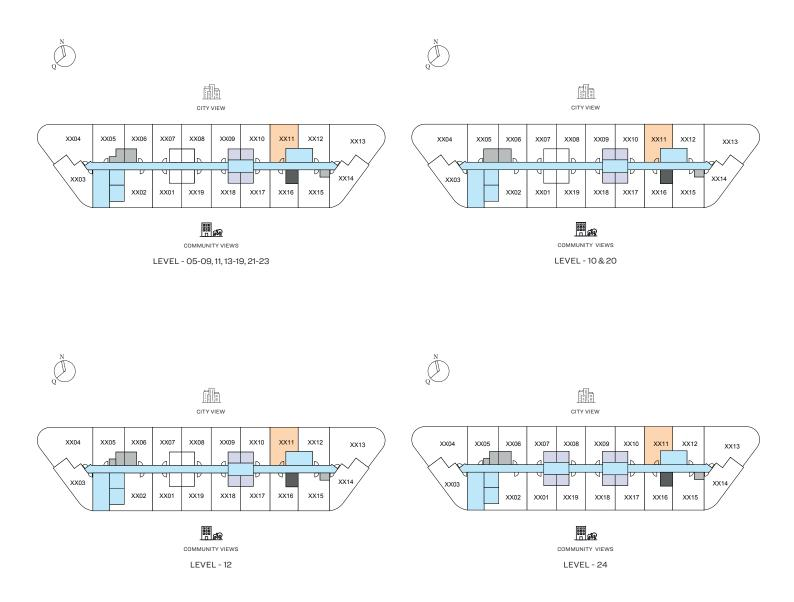
A519, A619, A719, A819, A919, A1019, A1119, A1219, A1319, A1419, A1519, A1619, A1719, A1819, A1919, A2019, A2119, A2219, A2319, A2419, A2719, A2819, A2919, A3019, A3019, A3119, A3219, A3319, A3419, A3519, A3619, A3719, A3819, A3919, A4019, A4119, A4219, A4319

1 BEDROOM APARTMENT TYPE B (with balcony)

TOTAL SALEABLE AREA SUITE = 481.47 SQ.FT.

BALCONY = 54.36 SQ.FT. TOTAL = 535.83 SQ.FT.





List of unit numbers with this unit plan:

VIEWS

Community View A511, A611, A711, A811, A911

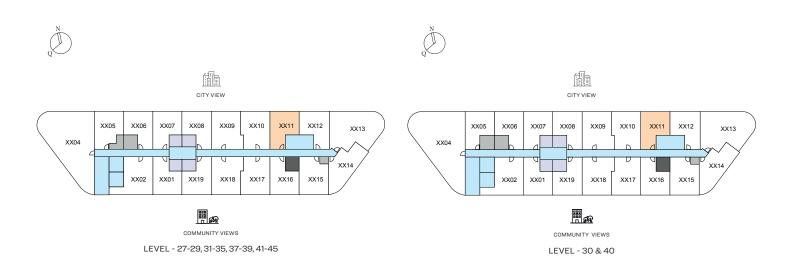
City View

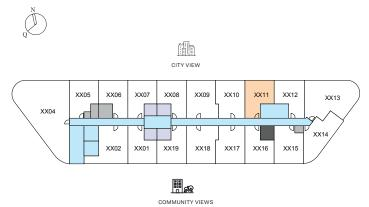
A1011, A1111, A1211, A1311, A1411, A1511, A1611, A1711, A1811, A1911, A2011, A2111, A2211, A2311, A2411, A2711, A2811, A2911, A3011, A3111, A3211, A3311, A3411, A3511, A3611, A3711, A3811, A3911, A4011, A4111, A4211, A4311

1 BEDROOM APARTMENT TYPE B (with balcony)

TOTAL SALEABLE AREA SUITE = 481.47 SQ.FT. BALCONY = 54.36 SQ.FT. TOTAL = 535.83 SQ.FT.

UNIT





LEVEL - 36

List of unit numbers with this unit plan:

VIEWS

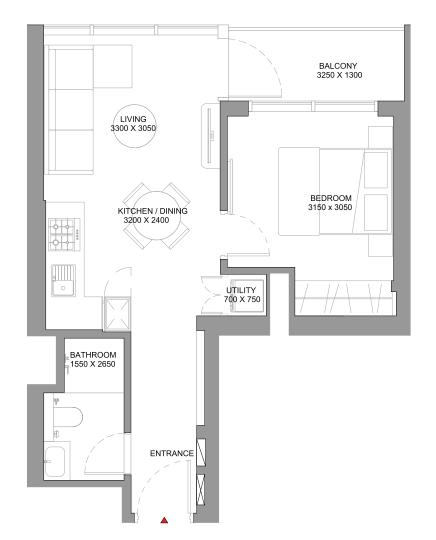
Community View A511, A611, A711, A811, A911

City View

A1011, A1111, A1211, A1311, A1411, A1511, A1611, A1711, A1811, A1911, A2011, A2111, A2211, A2311, A2411, A2711, A2811, A2911, A3011, A3111, A3211, A3311, A3

1 BEDROOM APARTMENT TYPE B (with balcony)

TOTAL SALEABLE AREA SUITE = 481.47 SQ.FT. BALCONY = 54.36 SQ.FT. TOTAL = 535.83 SQ.FT.



List of unit numbers with this unit plan:

VIEWS

Community View A511, A611, A711, A811, A911

City View

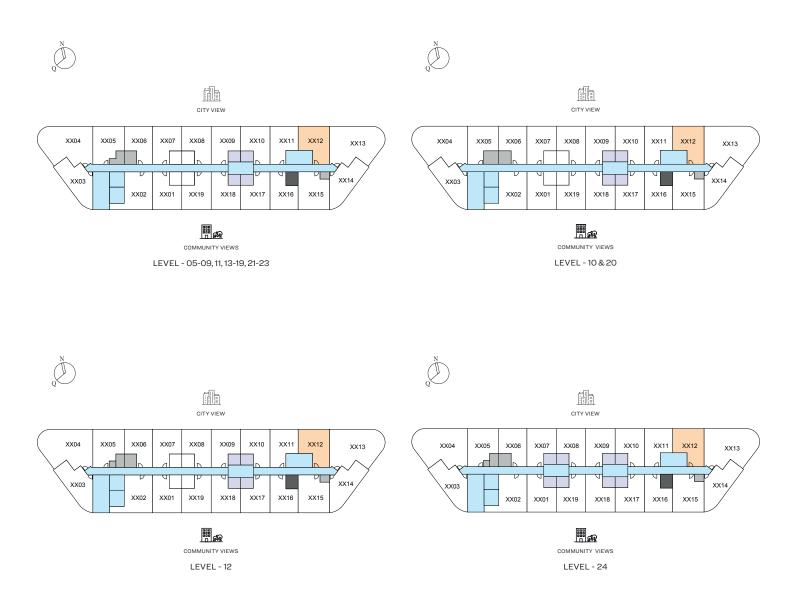
A1011, A1111, A1211, A1311, A1411, A1511, A1611, A1711, A1811, A1911, A2011, A2111, A2211, A2311, A2411, A2711, A2811, A2911, A3011, A3111, A3211, A3311, A3



1 BEDROOM APARTMENT TYPE B - VARIANT 1 (with balcony)

TOTAL SALEABLE AREA SUITE = 484.05 SQ.FT.

BALCONY = 54.36 SQ.FT. TOTAL = 538.41 SQ.FT.



List of unit numbers with this unit plan:

VIEWS

Community View A512, A612, A712, A812, A912

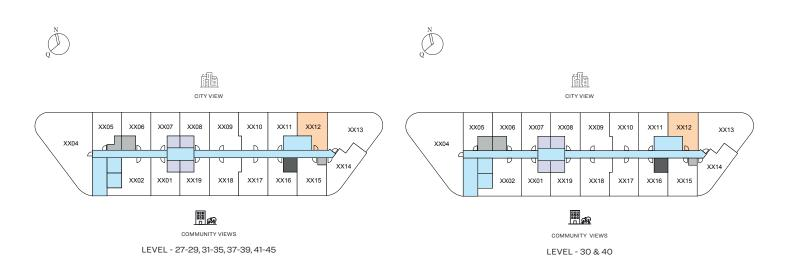
City View

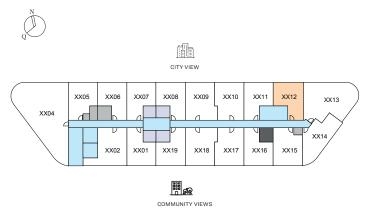
A1012, A1112, A1212, A1312, A1412, A1512, A1612, A1712, A1812, A1912, A2012, A2112, A2212, A2312, A2412, A2712, A2812, A2912, A3012, A3112, A3212, A3312, A3412, A3512, A3612, A3712, A3812, A3912, A4012, A4112, A4212, A4312

1 BEDROOM APARTMENT TYPE B - VARIANT 1 (with balcony)

TOTAL SALEABLE AREA SUITE = 484.05 SQ.FT.

BALCONY = 54.36 SQ.FT. TOTAL = 538.41 SQ.FT.





LEVEL - 36

List of unit numbers with this unit plan:

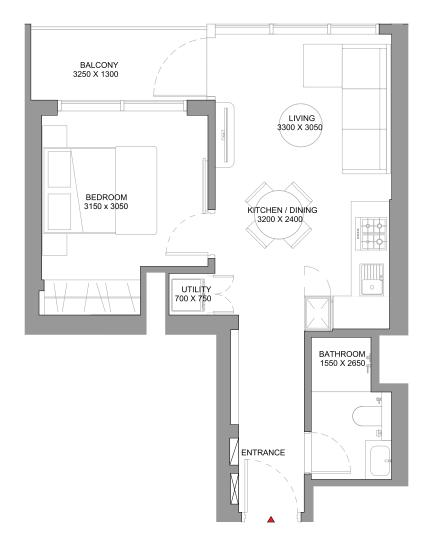
VIEWS

Community View A512, A612, A712, A812, A912

City View

A1012, A1112, A1212, A1312, A1412, A1512, A1612, A1712, A1812, A1912, A2012, A2112, A2212, A2312, A2412, A2712, A2812, A2912, A3012, A3112, A3212, A3312, A3412, A3512, A3612, A3712, A3812, A3912, A4012, A4112, A4212, A4312

TOTAL SALEABLE AREA SUITE = 484.05 SQ.FT. BALCONY = 54.36 SQ.FT. TOTAL = 538.41 SQ.FT.



List of unit numbers with this unit plan:

VIEWS

Community View A512, A612, A712, A812, A912

City View

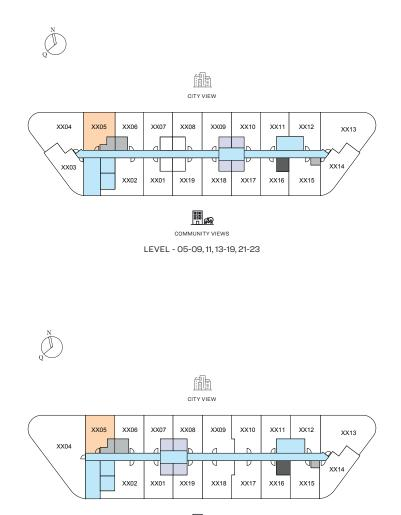
A1012, A1112, A1212, A1312, A1412, A1512, A1612, A1712, A1812, A1912, A2012, A2112, A2212, A2312, A2412, A2712, A2812, A2912, A3012, A3112, A3212, A3312, A3412, A3512, A3612, A3712, A3812, A3912, A4012, A4112, A4212, A4312



TOTAL SALEABLE AREA

SUITE = 521.94 SQ.FT. BALCONY = 54.36 SQ.FT. TOTAL = 576.3 SQ.FT.





соммиліту views LEVEL - 27-29, 31-35, 37-39, 41-45

List of unit numbers with this unit plan:

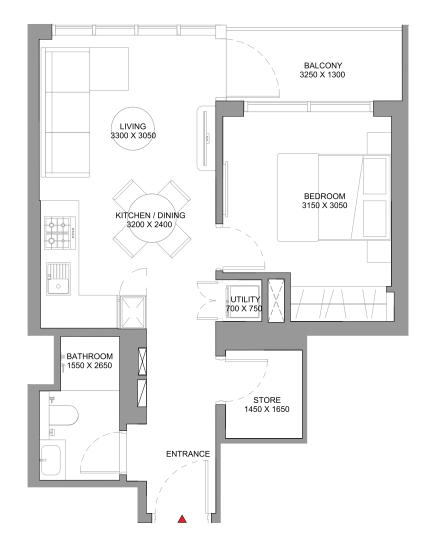
VIEWS

Community View A505, A605, A705, A805, A905

City View

A1105, A1305, A1405, A1505, A1605, A1705, A1805, A1905, A2105, A2205, A2305, A2705, A2805, A2905, A3105, A3205, A3305, A3405, A3505, A3705, A3805, A3905, A4105, A4205, A4305

1 BEDROOM APARTMENT TYPE C (with study room + balcony) TOTAL SALEABLE AREA SUITE = 521.94 SQ.FT. BALCONY = 54.36 SQ.FT. TOTAL = 576.3 SQ.FT.



List of unit numbers with this unit plan:

VIEWS

Community View A505, A605, A705, A805, A905

City View

A1105, A1305, A1405, A1505, A1605, A1705, A1805, A1905, A2105, A2205, A2305, A2705, A2805, A2905, A3105, A3205, A3305, A3405, A3505, A3705, A3805, A3905, A4105, A4205, A4305

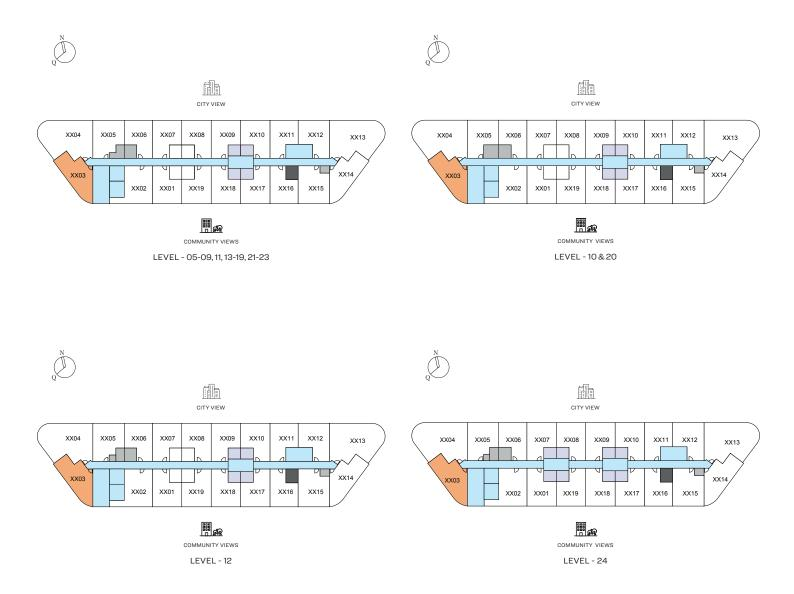


1.5 BEDROOM APARTMENT

TYPE A (with study room + balcony)

TOTAL SALEABLE AREA SUITE = 612.14 SQ.FT. BALCONY = 64.37 SQ.FT. TOTAL = 676.51 SQ.FT.





List of unit numbers with this unit plan:

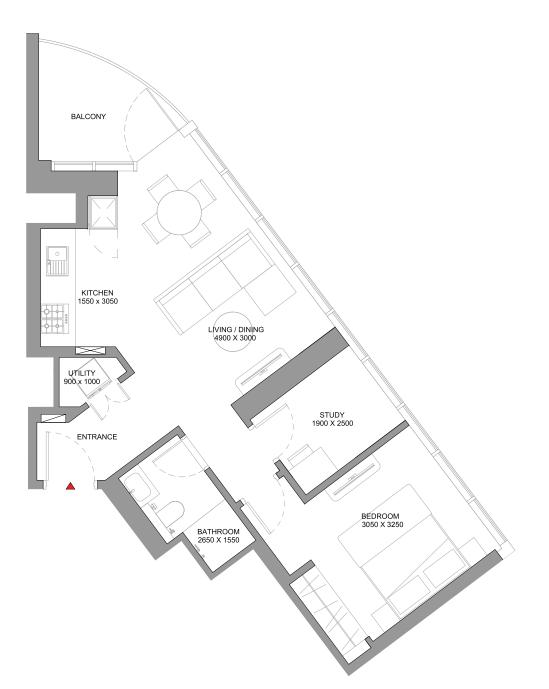
VIEWS

Community View A503, A603, A703, A803, A903

Sports City, Community View

A1003, A1103, A1203, A1303, A1403, A1503, A1603, A1703, A1803, A1903, A2003, A2103, A2203, A2303, A2403

1.5 BEDROOM APARTMENT TYPE A (with study room + balcony) TOTAL SALEABLE AREA SUITE = 612.14 SQ.FT. BALCONY = 64.37 SQ.FT. TOTAL = 676.51 SQ.FT.



List of unit numbers with this unit plan:

VIEWS

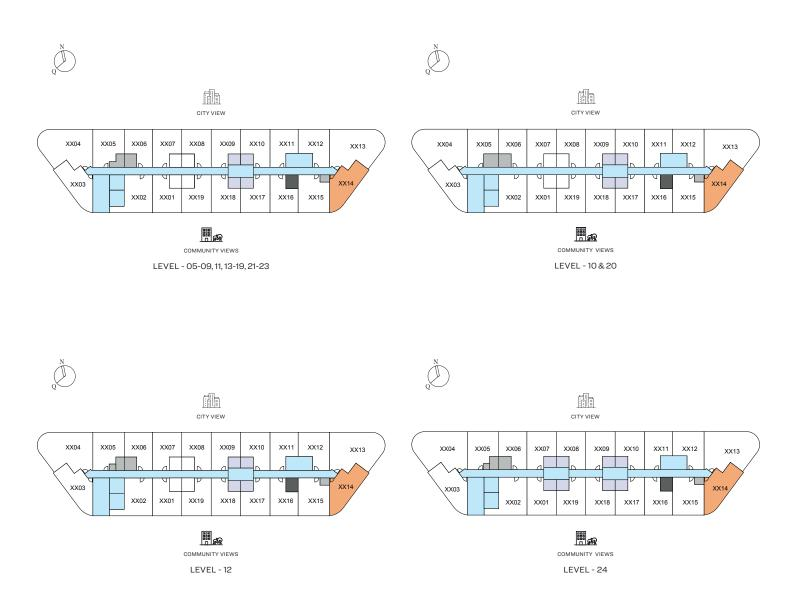
Community View A503, A603, A703, A803, A903

Sports City, Community View A1003, A1103, A1203, A1303, A1403, A1503, A1603, A1703, A1803, A1903, A2003, A2103, A2203, A2303, A2403

1.5 BEDROOM APARTMENT TYPE A - VARIANT 1 (with study room + balcony)

TOTAL SALEABLE AREA SUITE = 609.99 SQ.FT. BALCONY = 64.58 SQ.FT. TOTAL = 674.57 SQ.FT.





List of unit numbers with this unit plan:

VIEWS

Community View, Amenity View

A514, A614, A714, A814, A914, A1014, A1114, A1214, A1314, A1414, A1514, A1614, A1714, A1814, A1914, A2014, A2114, A2214, A2314, A2414

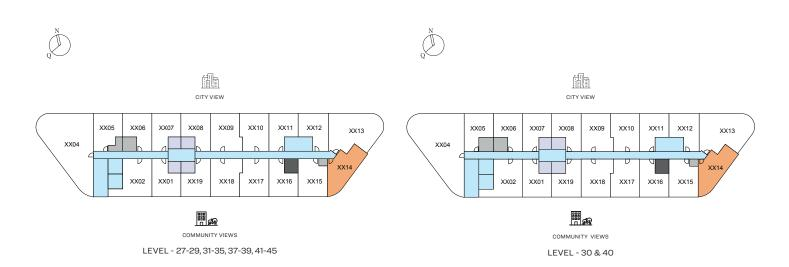
Community View

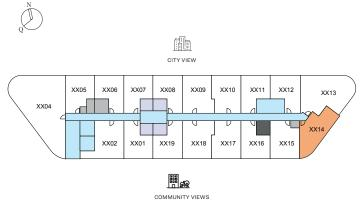
A2714, A2814, A2914, A3014, A3114, A3214, A3314, A3414, A3514, A3614, A3714, A3814, A3914, A4014, A4114, A4214, A4314

1.5 BEDROOM APARTMENT TYPE A - VARIANT 1 (with study room + balcony)

TOTAL SALEABLE AREA SUITE = 609.99 SQ.FT. BALCONY = 64.58 SQ.FT. TOTAL = 674.57 SQ.FT.

UNIT





LEVEL - 36

List of unit numbers with this unit plan:

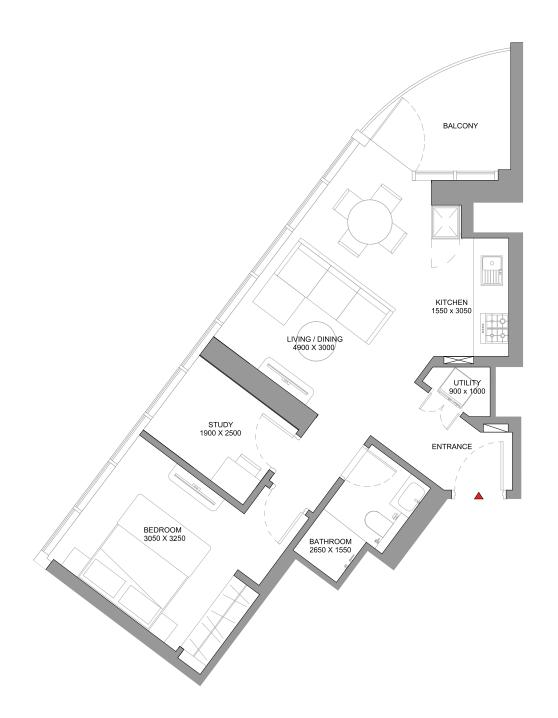
VIEWS

Community View, Amenity View

A514, A614, A714, A814, A914, A1014, A1114, A1214, A1314, A1414, A1514, A1614, A1714, A1814, A1914, A2014, A2114, A2214, A2314, A2414

Community View

A2714, A2814, A2914, A3014, A3114, A3214, A3314, A3414, A3514, A3614, A3714, A3814, A3914, A4014, A4114, A4214, A4314



List of unit numbers with this unit plan:

VIEWS

Community View, Amenity View

A514, A614, A714, A814, A914, A1014, A1114, A1214, A1314, A1414, A1514, A1614, A1714, A1814, A1914, A2014, A2114, A2214, A2314, A2414

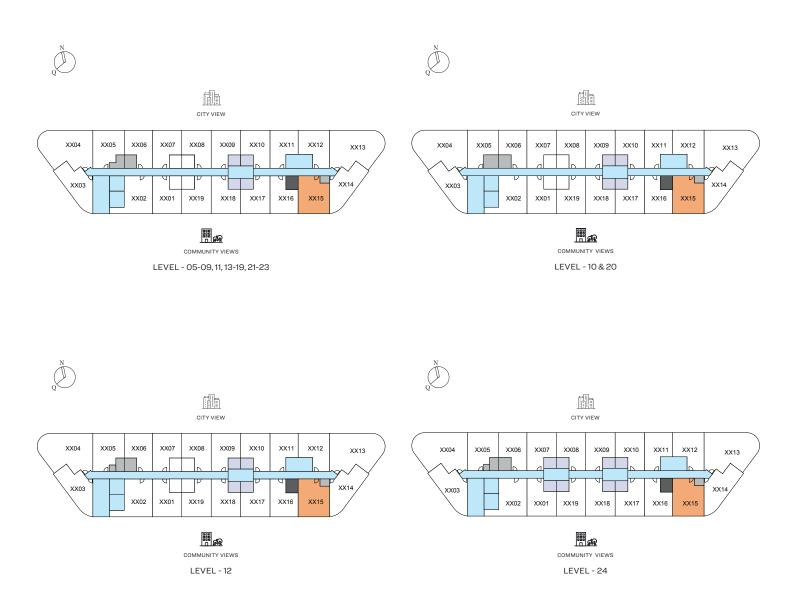
Community View

A2714, A2814, A2914, A3014, A3114, A3214, A3314, A3414, A3514, A3614, A3714, A3814, A3914, A4014, A4114, A4214, A4314

TYPE B (with powder room, study room + balcony)

TOTAL SALEABLE AREA SUITE = 561.12 SQ.FT. BALCONY = 54.36 SQ.FT. TOTAL = 615.48 SQ.FT.





List of unit numbers with this unit plan:

VIEWS

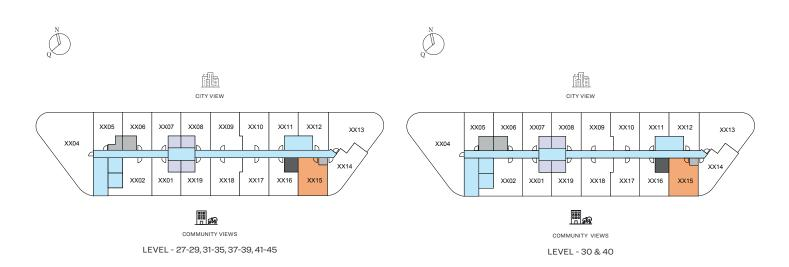
Community View

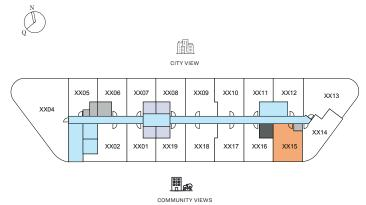
A515, A615, A715, A815, A915, A1015, A1115, A1215, A1315, A1415, A1515, A1615, A1715, A1815, A1915, A2015, A2115, A2215, A2315, A2415, A2715, A2815, A2915, A3015, A3115, A3215, A3315, A3415, A3515, A3615, A3715, A3815, A3915, A4015, A4115, A4215, A4315

TYPE B (with powder room, study room + balcony)

TOTAL SALEABLE AREA SUITE = 561.12 SQ.FT. BALCONY = 54.36 SQ.FT. TOTAL = 615.48 SQ.FT.







LEVEL - 36

List of unit numbers with this unit plan:

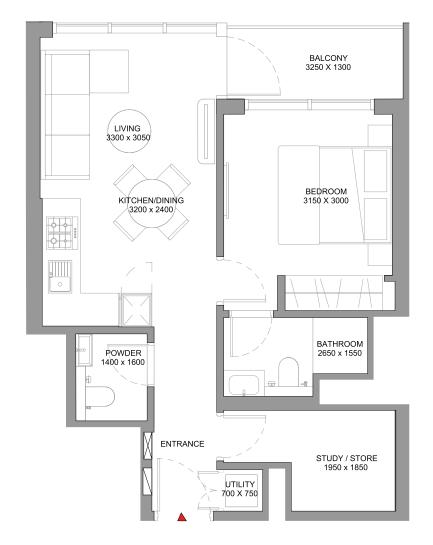
VIEWS

Community View

A515, A615, A715, A815, A915, A1015, A1115, A1215, A1315, A1415, A1515, A1615, A1715, A1815, A1915, A2015, A2115, A2215, A2315, A2415, A2715, A2815, A2915, A3015, A3115, A3215, A3315, A3415, A3515, A3615, A3715, A3815, A3915, A4015, A4115, A4215, A4315

TYPE B (with powder room, study room + balcony)

TOTAL SALEABLE AREA SUITE = 561.12 SQ.FT. BALCONY = 54.36 SQ.FT. TOTAL = 615.48 SQ.FT.



List of unit numbers with this unit plan:

VIEWS

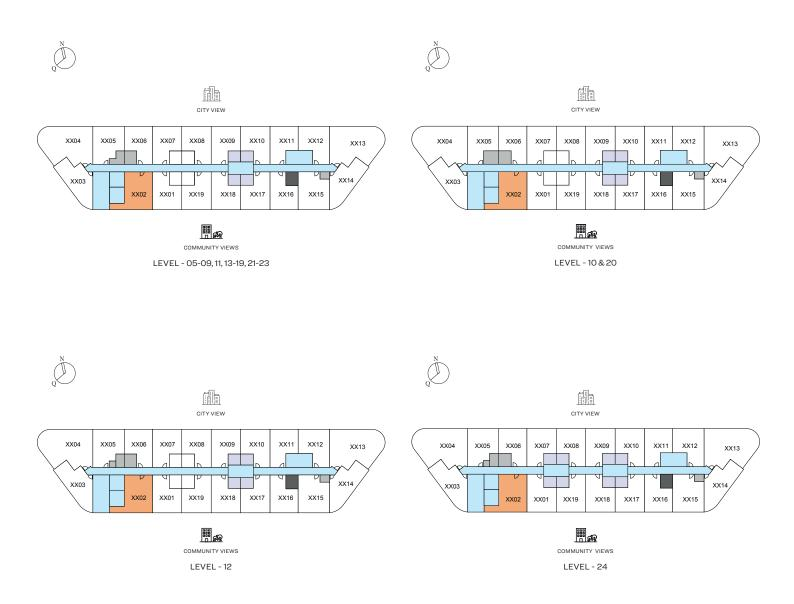
Community View

A515, A615, A715, A815, A915, A1015, A1115, A1215, A1315, A1415, A1515, A1615, A1715, A1815, A1915, A2015, A2115, A2215, A2315, A2415, A2715, A2815, A2915, A3015, A3115, A3215, A3315, A3415, A3515, A3615, A3715, A3815, A3915, A4015, A4115, A4215, A4315

TYPE C (with powder room, study room + balcony)

TOTAL SALEABLE AREA SUITE = 599.87 SQ.FT. BALCONY = 100.32 SQ.FT. TOTAL = 700.19 SQ.FT.





List of unit numbers with this unit plan:

VIEWS

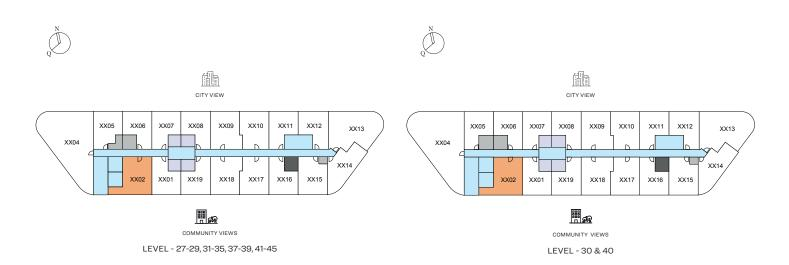
Community View

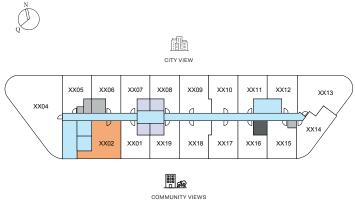
A502, A602, A702, A802, A902, A1002, A1102, A1202, A1302, A1402, A1502, A1602, A1702, A1802, A1902, A2002, A2102, A2202, A2302, A2402, A2702, A2802, A2902, A3002, A3102, A3202, A3302, A3402, A3502, A3602, A3702, A3802, A3902, A4002, A4102, A4202, A4302

TYPE C (with powder room, study room + balcony)

TOTAL SALEABLE AREA SUITE = 599.87 SQ.FT. BALCONY = 100.32 SQ.FT. TOTAL = 700.19 SQ.FT.







LEVEL - 36

List of unit numbers with this unit plan:

VIEWS

Community View

A502, A602, A702, A802, A902, A1002, A1102, A1202, A1302, A1402, A1502, A1602, A1702, A1802, A1902, A2002, A2102, A2202, A2302, A2402, A2702, A2802, A2902, A3002, A3102, A3202, A3302, A3402, A3502, A3602, A3702, A3802, A3902, A4002, A4102, A4202, A4302

TYPE C (with powder room, study room + balcony)

TOTAL SALEABLE AREA SUITE = 599.87 SQ.FT. BALCONY = 100.32 SQ.FT. TOTAL = 700.19 SQ.FT.



List of unit numbers with this unit plan:

VIEWS

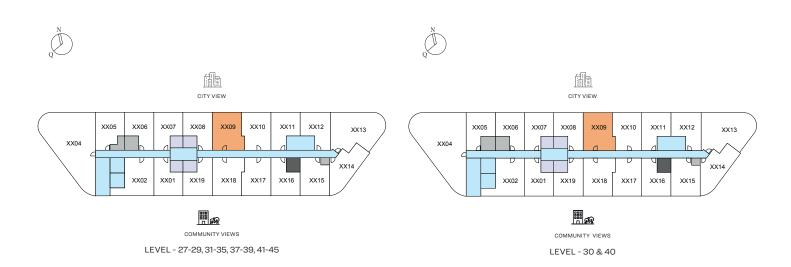
Community View

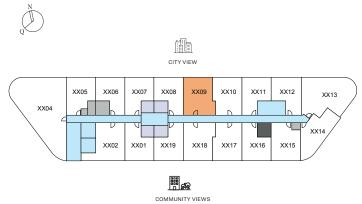
A502, A602, A702, A802, A902, A1002, A1102, A1202, A1302, A1402, A1502, A1602, A1702, A1802, A1902, A2002, A2102, A2202, A2302, A2402, A2702, A2802, A2902, A3002, A3102, A3202, A3302, A3402, A3502, A3602, A3702, A3802, A3902, A4002, A4102, A4202, A4302

TYPE D (with powder room, study room + balcony)

TOTAL SALEABLE AREA SUITE = 618.6 SQ.FT. BALCONY = 54.36 SQ.FT. TOTAL = 672.96 SQ.FT.







LEVEL - 36

List of unit numbers with this unit plan:

VIEWS

City View

A2709, A2809, A2909, A3009, A3109, A3209, A3309, A3409, A3509, A3609, A3709, A3809, A3909, A4009, A4109, A4209, A4309

TYPE D (with powder room, study room + balcony)

TOTAL SALEABLE AREA SUITE = 618.6 SQ.FT. BALCONY = 54.36 SQ.FT. TOTAL = 672.96 SQ.FT.



List of unit numbers with this unit plan:

VIEWS

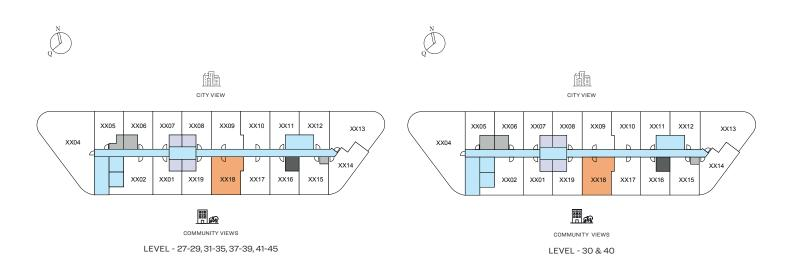
City View

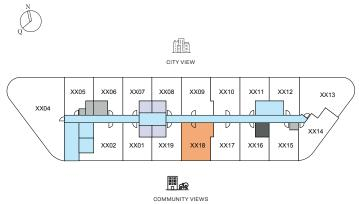
A2709, A2809, A2909, A3009, A3109, A3209, A3309, A3409, A3509, A3609, A3709, A3809, A3909, A4009, A4109, A4209, A4309

TYPE D - VARIANT 1 (powder room, study room + balcony)

TOTAL SALEABLE AREA SUITE = 618.6 SQ.FT. BALCONY = 54.36 SQ.FT. TOTAL = 672.96 SQ.FT.







LEVEL - 36

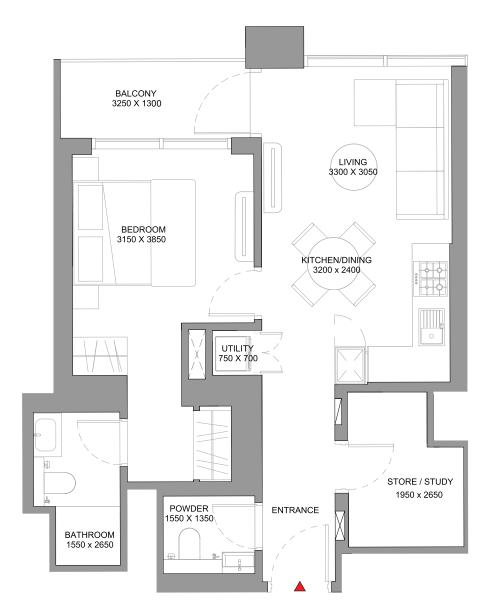
List of unit numbers with this unit plan:

VIEWS

Community View

A2718, A2818, A2918, A3018, A3118, A3218, A3318, A3418, A3518, A3618, A3718, A3818, A3918, A4018, A4118, A4218, A4318

1.5 BEDROOM APARTMENT TYPE D - VARIANT 1 (powder room, study room + balcony)





List of unit numbers with this unit plan:

VIEWS

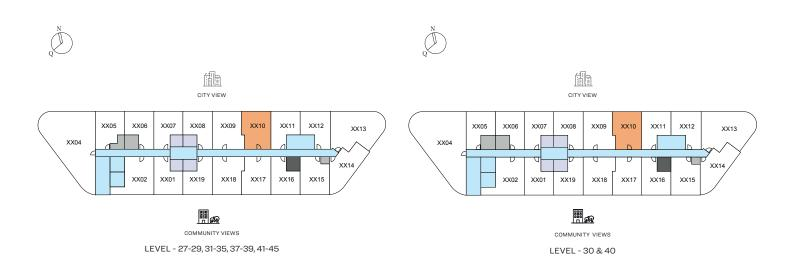
Community View

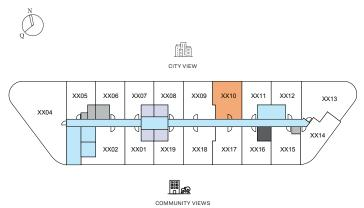
A2718, A2818, A2918, A3018, A3118, A3218, A3318, A3418, A3518, A3618, A3718, A3818, A3918, A4018, A4118, A4218, A4318

1.5 BEDROOM APARTMENT TYPE E (study room + balcony)

TOTAL SALEABLE AREA SUITE = 583.19 SQ.FT. BALCONY = 54.36 SQ.FT. TOTAL = 637.55 SQ.FT.







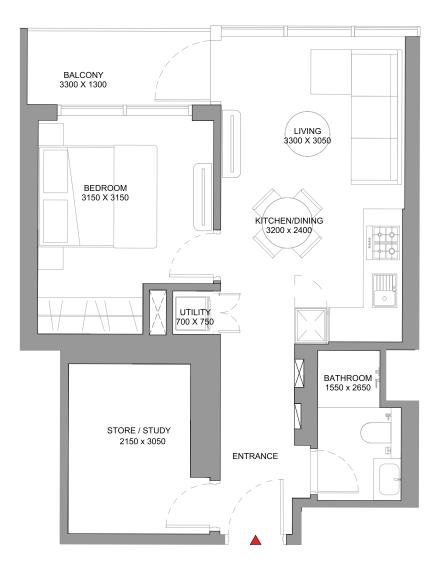
LEVEL - 36

List of unit numbers with this unit plan:

VIEWS

City View

A2710, A2810, A2910, A3010, A3110, A3210, A3310, A3410, A3510, A3610, A3710, A3810, A3910, A4010, A4110, A4210, A4310



List of unit numbers with this unit plan:

VIEWS

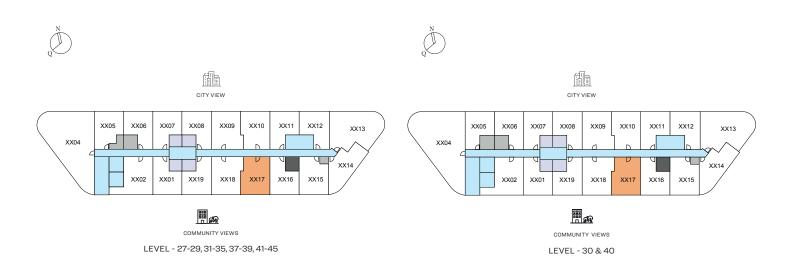
City View

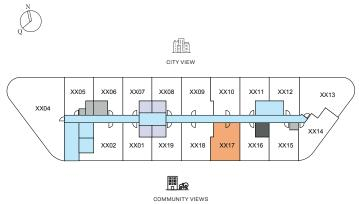
A2710, A2810, A2910, A3010, A3110, A3210, A3310, A3410, A3510, A3610, A3710, A3810, A3910, A4010, A4110, A4210, A4310

1.5 BEDROOM APARTMENT TYPE E - VARIANT 1 (study room + balcony)

TOTAL SALEABLE AREA SUITE = 583.08 SQ.FT. BALCONY = 54.36 SQ.FT. TOTAL = 637.44 SQ.FT.







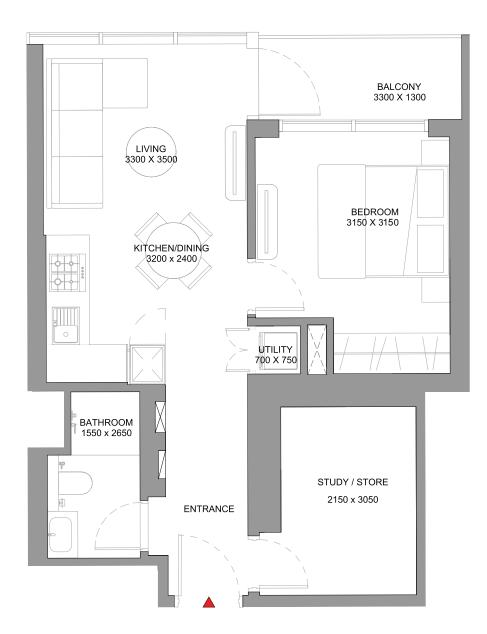
LEVEL - 36

List of unit numbers with this unit plan:

VIEWS

Community View A2717, A2817, A2917, A3017, A3117, A3217, A3317, A3417, A3517, A3617, A3717, A3817, A3917, A4017, A4117, A4217, A4317

TOTAL SALEABLE AREA SUITE = 583.08 SQ.FT. BALCONY = 54.36 SQ.FT. TOTAL = 637.44 SQ.FT.





List of unit numbers with this unit plan:

VIEWS

Community View

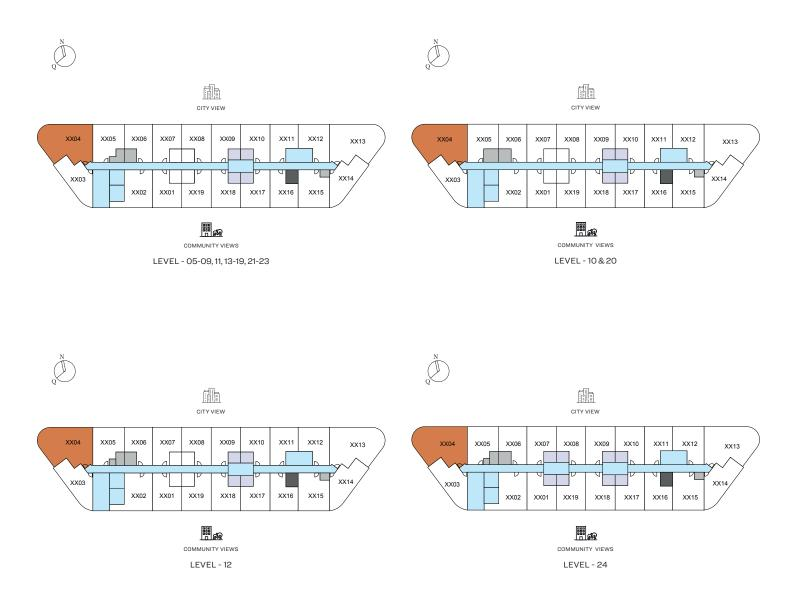
A2717, A2817, A2917, A3017, A3117, A3217, A3317, A3417, A3517, A3617, A3717, A3817, A3917, A4017, A4117, A4217, A4317

2 BEDROOM APARTMENT TYPE A (with shared powder room + balcony)

TOTAL SALEABLE AREA SUITE = 899.65 SQ.FT. BALCONY = 224.75 SQ.FT.

TOTAL = 1124.4 SQ.FT.





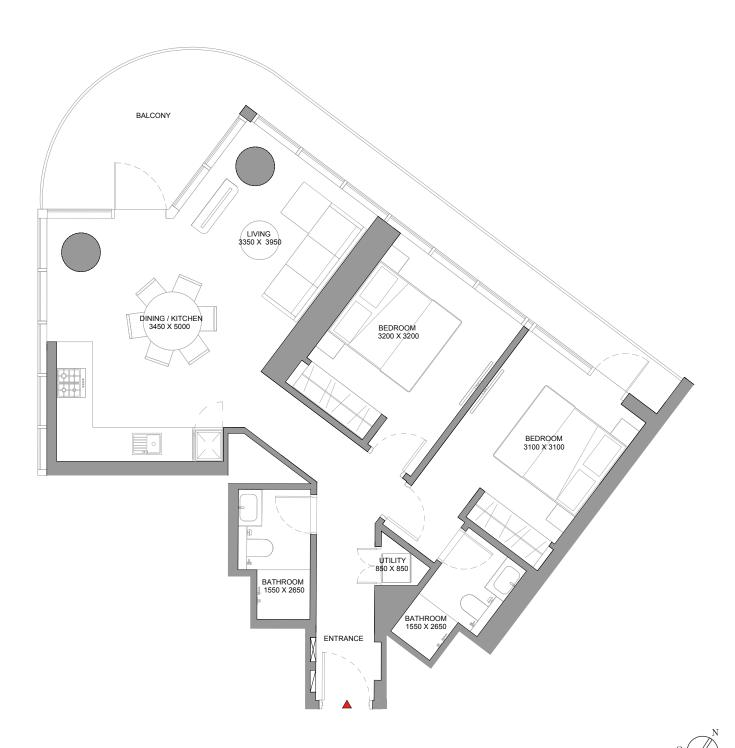
List of unit numbers with this unit plan:

VIEWS

Community View A504, A604, A704, A804, A904

Sports City, City View (180 degree views)

A1004, A1104, A1204, A1304, A1404, A1504, A1604, A1704, A1804, A1904, A2004, A2104, A2204, A2304, A2404



List of unit numbers with this unit plan:

VIEWS

Community View A504, A604, A704, A804, A904

Sports City, City View (180 degree views)

A1004, A1104, A1204, A1304, A1404, A1504, A1604, A1704, A1804, A1904, A2004, A2104, A2204, A2304, A2404

2 BEDROOM APARTMENT TYPE A - VARIANT 1 (with shared powder room + balcony)

TOTAL SALEABLE AREA SUITE = 900.19 SQ.FT.

BALCONY = 225.07 SQ.FT. TOTAL = 1125.26 SQ.FT.





List of unit numbers with this unit plan:

VIEWS

Community View, Amenity View A513, A613, A713, A813, A913

Villa Community, City View, Community View, Amenity View A1013, A1113, A1213, A1313, A1413, A1513, A1613, A1713, A1813, A1913, A2013, A2113, A2213, A2313, A2413

Villa Community, City View, Community View

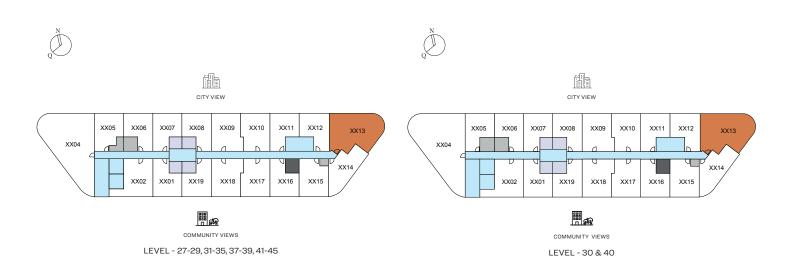
A2713, A2813, A2913, A3013, A3113, A3213, A3313, A3413, A3513, A3613, A3713, A3813, A3913, A4013, A4113, A4213, A4313

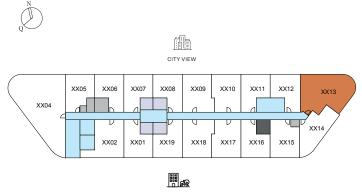
2 BEDROOM APARTMENT TYPE A - VARIANT 1 (with shared powder room + balcony)

TOTAL SALEABLE AREA SUITE = 900.19 SQ.FT.

BALCONY = 225.07 SQ.FT. TOTAL = 1125.26 SQ.FT.







COMMUNITY VIEWS

List of unit numbers with this unit plan:

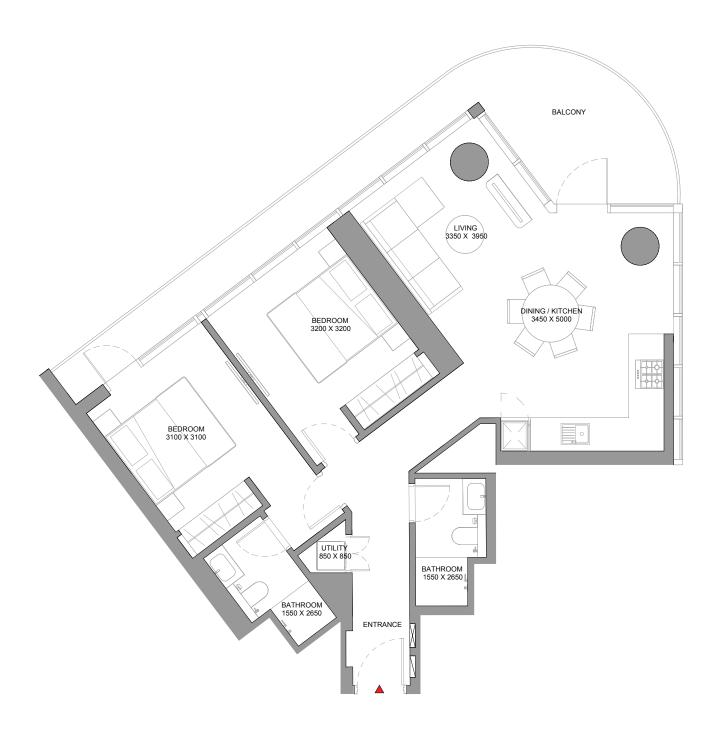
VIEWS

Community View, Amenity View A513, A613, A713, A813, A913

Villa Community, City View, Community View, Amenity View A1013, A1113, A1213, A1313, A1413, A1513, A1613, A1713, A1813, A1913, A2013, A2113, A2213, A2313, A2413

Villa Community, City View, Community View

A2713, A2813, A2913, A3013, A3113, A3213, A3313, A3413, A3513, A3613, A3713, A3813, A3913, A4013, A4113, A4213, A4313



List of unit numbers with this unit plan:

VIEWS

Community View, Amenity View A513, A613, A713, A813, A913

Villa Community, City View, Community View, Amenity View A1013, A1113, A1213, A1313, A1413, A1513, A1613, A1713, A1813, A1913, A2013, A2113, A2213, A2313, A2413

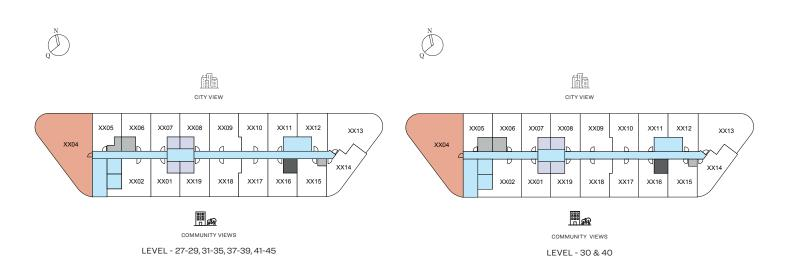
Villa Community, City View, Community View

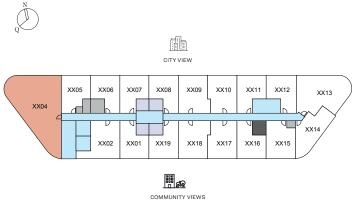
A2713, A2813, A2913, A3013, A3113, A3213, A3313, A3413, A3513, A3613, A3713, A3813, A3913, A4013, A4113, A4213, A4313



TYPE A (with powder room, maid room + balcony)

TOTAL SALEABLE AREA SUITE = 1599.62 SQ.FT. BALCONY = 289.23 SQ.FT. TOTAL = 1888.85 SQ.FT.





LEVEL - 36

List of unit numbers with this unit plan:

VIEWS

Sports City, City View, Community View (180 degree views)

A2704, A2804, A2904, A3004, A3104, A3204, A3304, A3404, A3504, A3604, A3704, A3804, A3904, A4004, A4104, A4204, A4304

TYPE A (with powder room, maid room + balcony)

TOTAL SALEABLE AREA SUITE = 1599.62 SQ.FT. BALCONY = 289.23 SQ.FT. TOTAL = 1888.85 SQ.FT.



Q N

List of unit numbers with this unit plan:

VIEWS

Sports City, City View, Community View (180 degree views)

A2704, A2804, A2904, A3004, A3104, A3204, A3304, A3404, A3504, A3604, A3704, A3804, A3904, A4004, A4104, A4204, A4304





PRINCIPAL PARTNER TO







ART of THE DETAIL